



Featured Patterns





Almeria -Shown in 60S-023, 21S-924

Almeria 30.4 x 30.4 cm. / sheet 12.0 x 12.0 inch / sheet



single color or fixed 2 tone (P)



20S-800, 20S-966



60S-411, 60S-023



60S-023, 2LS-924




1LS-905, 61S-919



Ishtar - Shown in 1LS-904, 11S-907

Ishtar 21.5 x 21.5 cm. / sheet 8.5 x 8.5 inch / sheet



single color or fixed 2 tone (P)



20S-966, 20S-800




2LS-208, 12S-318



1LS-071, 1LS-909



2LS-938, 20S-800



Rosette -Shown in 1LS-804, 11S-703

Rosette 30.6 x 30.5 cm. / sheet 12.0 x 12.0 inch / sheet



single color or fixed 2 tone (P)



2LS-811, 1LS-071



2LS-819, 2LS-208



60S-023, 1LS-071



2LS-800, 20S-966

Damascus S 30.8 x 30.8 cm. / sheet 12.1 x 12.1 inch / sheet



single color or fixed 2 tone (P)



1LS-809, 12S-844



1LS-438, 1LS-435



Damascus-S-Shown in 1LS-799, 1LS-719

Yeseria L 23.4 x 29.9 cm. / sheet 9.2 x 11.8 inch / sheet



single color or fixed 2 tone (P)



2LS-800, 60S-554



61S-920, 1LS-905



61S-807, 11S-809




11S-905, 1LS-309



Yeseria L -Shown in 11S-435, 11S-967



Lagonda 32.0 x 51.0 cm. / sheet 12.6 x 20.1 inch / sheet



single color or fixed 2 tone (P)

Lagonda -snown in 2LS-806, 115-9









61S-920, 20S-800



2LS-819, 11S-967

Escher 28.0 x 32.2 cm. / sheet 11.0 x 12.7 inch / sheet



single color (P)




random mix (P)



fixed 2 tone (P)



fixed 3 tone (P)



Escher -Shown in 2LS-924, 2LS-946, 2LS-966





single color or fixed 2 tone (P)



1LS-905, 11S-903





61S-547, 11S-505



2LS-811, 21S-807

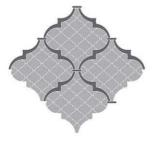


Bloom-Shown in 2LS-946, 11S-070



Damascus-M-Shown in 60S-023, 1LS-549

Damascus M 23.2 x 23.2 cm. / sheet 9.1 x 9.1 inch / sheet



single color or fixed 2 tone (P)



2LS-208, 12S-318



2LS-811, 61S-807



2LS-924, 20S-800



1LS-719, 1LS-799

Helix 29.0 x 33.0 cm. / sheet 11.4 x 13.0 inch / sheet single color or fixed 2 tone (P) 1LS-071, 1LS-909 1LS-071, 2LS-800 Helix -Shown in 11S-903, 61S-920 Shima 26.0 x 33.7 cm. / sheet 10.2 x 13.3 inch / sheet single color (P) random mix (P) 60S-023 2LS-820

60S-023, 1LS-905


Shima-Shown in 2LS-811

20S-966, 1LS-809




Pleats -Shown in 11S-908, 2LS-924

Pleats 32.4 x 31.7 cm. / sheet 12.8 x 12.5 inch / sheet



single color (P)



random mix (P)



fixed 2 tone (P)





1LS-071, 1LS-905



11S-908, 2LS-924



2LS-208, 20S-208



Chevron - Shown in TLS-708

Chevron 29.2 x 28.9 cm. / sheet 11.5 x 11.4 inch / sheet









single color (L,P)

random mix (L,P)

fixed 2 tone (A/B) (L,P)

fixed 2 tone (L,P)



Bond 15x15, 15x30 mm. - Shown in 11S-986, 21S-807

Bond 15x15, 15x30 mm. 28.5 x 33.2 cm. / sheet 11.2 x 13.1 inch / sheet



random mix (L,P)




fixed 2 tone (L,P)




Constellation - Shown in 20S-966, 11S-967

Constellation 32.0 x 29.2 cm. / sheet 12.6 x 11.5 inch / sheet



single color or fixed 2 tone (P)

Ellipse 28.3 x 27.3 cm. / sheet 11.1 x 10.7 inch / sheet




single color (P)



random mix (P)



Ellipse - Shown in 60S-554



Deck - Shown in 2LS-886, 1LS-905

Deck 33.4 x 29.0 cm. / sheet 13.1 x 11.4 inch / sheet



single color (P)



random mix (P)



Cosmos 29.3 x 29.9 cm. / sheet 11.5 x 11.8 inch / sheet

Cosmos - Shown in 60S-103



Cosmos - Shown in 60S-819, 60S-814, 60S-103




Escher 28.0 x 32.2 cm. / sheet 11.0 x 12.7 inch / sheet

random mix (P)

fixed 3 tone (P)



single color (P)



fixed 2 tone (P)

Helix 29.0 x 33.0 cm. / sheet 11.4 x 13.0 inch / sheet




single color or fixed 2 tone (P)

Escher - Shown in 11S-707, 11S-708, 11S-709



Helix -Shown in 11S-903, 61S-920



Equinox - Shown in 61S-831

Equinox 29.4 x 31.7 cm. / sheet 11.6 x 12.5 inch / sheet

single color (L,P)



random mix (L,P)


Honeycomb-S 27.7 x 32.2 cm. / sheet 10.9 x 12.7 inch / sheet



single color (L,P)



random mix (L,P)



Honeycomb-S - Shown in TLS-908




Supernova - Shown in 60S-023, 61S-920

Supernova 27.8 x 27.8 cm. / sheet 10.9 x 10.9 inch / sheet




single color or fixed 2 tone (P)


Pulsar 32.5 x 28.8 cm. / sheet 12.8 x 11.3 inch / sheet



single color (P)



random mix (P)



Pusar - Shown in 21S-208



Polaris - Shown in 60S-023

Polaris 29.1 x 29.3 cm. / sheet 11.5 x 11.5 inch / sheet



single color (P)




random mix (P)




fixed 2 tone (P)

Pleats 32.4 x 31.7 cm. / sheet 12.8 x 12.5 inch / sheet



single color (P)



random mix (P)



fixed 2 tone (P)



Pleats - Shown in 11S-908, 2LS-924



Bamboo SS - Shown in 61S-920, 61S-927, 61S-926

Bamboo 7x35 mm. 32.0 x 29.3 cm. / sheet 12.6 x 11.5 inch / sheet







random mix (L,P)



Bamboo S - Shown in SLS-333


Bamboo 15x30 mm. 28.4 x 33.0 cm. / sheet 11.2 x 13.0 inch / sheet



single color (L,P)



random mix (L,P)



Bamboo M - Shown in 61S-805, 61S-807

Bamboo 15x100, 15x150 mm. 34.6 x 27.2 cm. / sheet 13.6 x 10.7 inch / sheet




single color (P)

random mix (P)



Bamboo L - Shown in 61S-920, 61S-919

Bamboo 1x12, 2x12 inch 29.7 x 32.2 cm. / sheet 11.7 x 12.7 inch / sheet



single color (P)

random mix (P)




Bamboo L - Shown in 1LS-719

Basket Weave 15x100 mm. 29.5 x 29.5 cm. / sheet 11.6 x 11.6 inch / sheet








single color (P)



fixed 2 tone (P)



Braid - Shown in TLS-908


Braid 15x30 mm. 28.7 x 33.5 cm. / sheet 11.3 x 13.2 inch / sheet







random mix (L,P)



fixed 2 tone (L,P)



Herringbone 15x100 mm. Shown in 60S-816, 61S-831










random mix (P)





fixed 2 tone Horizontal (P)



Herringbone 15x30 mm. Shown in QLS-100

Herringbone 15x30 mm. 30.5 x 31.2 cm. / sheet 12.0 x 12.3 inch / sheet





Laida 7 x 35 mm. Shown in 60S-434


Laida 7x35 mm. 28.3 x 32.7cm. / sheet 11.1 x 12.9 inch / sheet







random mix (L,P)




Madison 15x30 mm. Shown in QLS-900

Madison 15x30 mm. 28.8 x 33.0 cm. / sheet 11.3 x 13.0 inch / sheet





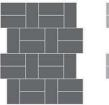


fixed 2 tone (L,P)




Madison 2x4 inch Shown in 60S-814

Madison 2x4 inch 29.3 x 39.0 cm. / sheet 11.5 x 15.4 inch / sheet








fixed 2 tone (P)



Matrix Shown in 60S-419

Matrix 30.2 x 30.2 cm. / sheet 11.9 x 11.9 inch / sheet



single color (P)

random mix (P)




Gallone - Shown in 60S-917, 61S-926

Gallone 25.4 x 34.5 cm. / sheet 10.0 x 13.6 inch / sheet










Broadway - Shown in 60S-925, 60S-935

Broadway 30.5 x 30.5 cm. / sheet 12.0 x 12.0 inch / sheet



single color or fixed 2 tone (P)

Keystone 30.6 x 30.6 cm. / sheet 12.0 x 12.0 inch / sheet



single color or fixed 2 tone (P)




Keystone - Shown in 60S-820, 60S-819



Empire - Shown in 61S-927, 20S-814

Empire 30.1 x 30.1 cm. / sheet 11.9 x 11.9 inch / sheet



single color or fixed 2 tone (P)

Palladio 30.5 x 30.5 cm. / sheet 12.0 x 12.0 inch / sheet



single color or fixed 2 tone (P)



Palladio - Shown in 21S-807, 21S-814




Tribeca - Shown in 61S-920, 61S-926

Tribeca 24.1 x 34.6 cm. / sheet 9.5 x 13.6 inch / sheet



single color or fixed 2 tone (P)

Lagonda 32.0 x 51.0 cm. / sheet 12.6 x 20.1 inch / sheet



single color or fixed 2 tone (P)



Lagonda -Shown in 2LS-886, 11S-967

METROPOLITAN COLLECTION



Soho - Shown in 60S-023, 20S-946






single color or fixed 2 tone (P)


Cane Weave 30.6 x 30.6 cm. / sheet 12.0 x 12.0 inch / sheet



single color or fixed 2 tone (P)



Cane Weave Shown in 2LS-886, 2LS-820



Bloom - Shown in 2LS-946, 11S-070

Bloom 27.0 x 30.7 cm. / sheet 10.6 x 12.1 inch / sheet



single color or fixed 2 tone (P)

Flower 15.2 x 15.2 cm. / sheet 6.0 x 6.0 inch / sheet



single color (P)



fixed 2 tone (P)



Flower - Shown in 20S-814, 11S-119



Rhombus - Shown in 60S-101

Rhombus 29.1 x 31.2 cm. / sheet 11.5 x 12.3 inch / sheet



single color (P)


Pleiades 27.2 x 28.2 cm. / sheet 10.7 x 11.1 inch / sheet



single color or fixed 2 tone (P)



random mix (P)



Pleiades - Shown in 60S-023, 60S-103



Vine- Shown in 11S-433

Vine 14.5 x 14.5 cm. / sheet 5.7 x 5.7 inch / sheet



single color (P)


Laurel 30.5 x 30.4 cm. / sheet 12.0 x 12.0 inch / sheet




single color (P)




random mix (P)



Laurel - Shown in 12S-805



Ripple- Shown in 2LS-946, 20S-814, 60S-917, 1LS-795





Shima - Shown in 20S-966, 1LS-809



Foliage - Shown in 60S-925

Foliage 31.4 x 30.6 cm. / sheet 12.4 x 12.0 inch / sheet







random mix (P)



Magnolia - Shown in 11S-505, 60S-925, 023, 917

Magnolia 33.4 x 34.6 cm. / sheet 13.1 x 13.6 inch / sheet




single color (P)



random mix (P)



fixed 2 tone, 3 tone or 4 tone (P)



Big Cloud - Shown in 42S-723, 42S-512, 42S-714, 42S-906

Big Cloud 26.7 x 28.1 cm. / sheet 10.5 x 11.1 inch / sheet




single color (P)



random mix (P)




fixed 2 tone (P)



Alhambra - Shown in 20S-966, 20S-800

Alhambra 32.9 x 28.5 cm. / sheet 13.0 x 11.2 inch / sheet



single color or fixed 2 tone (P)




Malaga M - Shown in QLS-041, TLS-908

Malaga S 60.0 x 60.0 cm. / module 23.6 x 23.6 inch / module (+,-)



Malaga M 60.0 x 60.0 cm. / module 23.6 x 23.6 inch / module (+,-)





Ankara 14.5 x 14.5 cm. / sheet 5.7 x 5.7 inch / sheet



single color (P)

Araban 14.5 x 14.5 cm. / sheet 5.7 x 5.7 inch / sheet



single color (P)

Izmir 14.5 x 14.5 cm. / sheet 5.7 x 5.7 inch / sheet




single color (P)

Ankara - Shown in 20S-800



Araban - Shown in 20S-800



Izmir - Shown in QLS-041



Collage Andalusia

Collage Andalusia 90.0 x 120.0 cm. / module 35.4 x 47.2 inch / module





Cordova - Shown in 11S-119, 11S-824, 11S-809

Granada 60.0 x 60.0 cm. / module 23.6 x 23.6 inch / module (+,-)




Remark (+,-) : Available in Positive & Negative (L,P)


Seville 60.0 x 60.0 cm. / module 23.6 x 23.6 inch / module (+,-)



Cordova 60.0 x 60.0 cm. / module 23.6 x 23.6 inch / module



fixed 2 tone or 3 tone (L,P)



Cadiz M - Shown in 60S-820, 20S-938

Cadiz S 60.0 x 60.0 cm. / module 23.6 x 23.6 inch / module (+,-)



Cadiz M 60.0 x 60.0 cm. / module 23.6 x 23.6 inch / module (+,-)





Ishtar - Shown in 1LS-904, 11S-907



Almeria

30.4 x 30.4 cm. / sheet

12.0 x 12.0 inch / sheet

single color or fixed 2 tone (P)

Ishtar 21.5 x 21.5 cm. / sheet 8.5 x 8.5 inch / sheet



single color or fixed 2 tone (P)

Almeria -Shown in 60S-023, 21S-924



Rosette -Shown in 1LS-804, 11S-703



Shima - Shown in 60S-023, 1LS-905










random mix (P)

Rosette




single color or fixed 2 tone (P)



Rhombus - Shown in 60S-554

Rhombus 29.1 x 31.2 cm. / sheet 11.5 x 12.3 inch / sheet





Damascus M - Shown in 60S-023, 1LS-549

Damascus S 30.8 x 30.8 cm. / sheet 12.1 x 12.1 inch / sheet



single color or fixed 2 tone (P)


Damascus M 23.2 x 23.2 cm. / sheet 9.1 x 9.1 inch / sheet



single color or fixed 2 tone (P)



Ronda 30.7 x 30.7 cm. / sheet 12.1 x 12.1 inch / sheet




single color or fixed 2 tone (P)

Ronda - Shown in 60S-103, 20S-966



Lucena - Shown in 11S-909, 20S-946

Lucena 32.9 x 28.3 cm. / sheet 13.0 x 11.1 inch / sheet



single color or fixed 2 tone (P)



YESERIA L -Shown in 11S-703, 11S-967

Yeseria L 23.4 x 29.9 cm. / sheet 9.2 x 11.8 inch / sheet



single color or fixed 2 tone (P)

Yeseria S 26.0 x 26.0 cm. / sheet 10.2 x 10.2 inch / sheet



single color or fixed 2 tone (P)



Morning Lotus Shown in 11S-707

Morning Lotus 30.5 x 30.5 cm. / sheet 12.0 x 12.0 inch / sheet



single color (P)

Benjarong 30.5 x 30.5 cm. / sheet 12.0 x 12.0 inch / sheet



single color (P)



Benjarong - Shown in 20S-814



Kannika S Shown in 20S-800

Kannika S 14.5 x 14.5 cm. / sheet 5.7 x 5.7 inch / sheet



single color (P)

Kannika L 30.5 x 30.5 cm. / sheet 12.0 x 12.0 inch / sheet



single color (P)

Jasmine 30.5 x 30.5 cm. / sheet 12.0 x 12.0 inch / sheet



single color (P)



Jasmine - Shown in 11S-438



Rattana 1 - Shown in 20S-814



Rattana 1+2 - Shown in 20S-946

Rattana 1 8.3 x 13.2 cm. / sheet 3.3 x 5.2 inch / sheet



single color (P)

Rattana 2 8.5 x 10.6 cm. / sheet 3.3 x 4.2 inch / sheet



single color (P)


Rattana 1+2 8.3 x 24.2 cm. / sheet 3.3 x 9.5 inch / sheet



single color (P)



Waterlily - Shown in 2LS-886



Banyan - Shown in 20S-329

Waterlily 28.5 x 9.8 cm. / sheet 11.2 x 3.9 inch / sheet



single color (P)

Banyan 27.4 x 10 cm. / sheet 10.8 x 3.9 inch / sheet



single color (P)

SAFARI COLLECTION




Stripes - Shown in QLS-041, QLS-997



Gamba-Python - Shown in 1LS-804, 1LS-809, 2LS-829





fixed 3 tone (P)

Stripes 90.0 x 120.0 cm. / module 35.4 x 47.2 inch / module module comprises of 12 sheets.



fixed 2 tone (L,P)

SAFARI COLLECTION




Gamba - Shown in 61S-320, 61S-321, 61S-322

Dappled - Shown in 20S-886, 20S-966



Gamba - Shown in 11S-608

Gamba 30.2 x 30.5 cm. / sheet 11.9 x 12.0 inch / sheet



single color (P)



random mix (P)

Dappled 60.0 x 60.0 cm. / module 23.6 x 23.6 inch / module module comprises of 4 sheets.





fixed 2 tone (L,P)

SAFARI COLLECTION




Nile croc - Shown in 61S-804




Nile croc - Shown in 11S-619

Nile croc 29.0 x 56.0 cm. / sheet 11.4 x 22.0 inch / sheet



single color (P)



Three friends of winter 118.7 x 267.3 cm. / picture 46.7 x 105.2 inch / picture









Creacked Ice - Shown in QLS-997, QLS-719

Cracked Ice-S 59.3 x 59.3 cm. / module 23.3 x 23.3 inch / module



fixed 2 tone (L,P)

Cracked Ice-M 59.3 x 59.3 cm. / module 23.3 x 23.3 inch / module (+,-)



fixed 2 tone (L,P)




Chinese Lattice - Shown in QLS-362, QLS-041

Chinese Lattice 59.3 x 59.3 cm. / module 23.3 x 23.3 inch / module




fixed 2 tone (L,P)



Archaic Bronze A B C D - Shown in QLS-997, 60S-419

Archaic Bronze 59.3 x 59.3 cm. / module 23.3 x 23.3 inch / module (+,-)








fixed 2 tone (L,P)



Wish Granting Clouds - Shown in 20S-820, 20S-946

Wish Granting Clouds 59.3 x 59.3 cm. / module 23.3 x 23.3 inch / module (+,-)



fixed 2 tone (L,P)

Remark (+,-) : Available in Positive & Negative (L,P)

LAYERED COLLECTION



3 Layers 2x2, 3x3, 4x4 inch - Shown in 60S-023

2 Layers (2x2, 3x3 inch) 7.4 x 7.4 cm. / pcs 2.9 x 2.9 inch / pcs

2 Layers (3x3, 4x4 inch) 9.8 x 9.8 cm. / pcs 3.9 x 3.9 inch / pcs

3 Layers (2x2, 3x3, 4x4 inch) 9.8 x 9.8 cm. / pcs 3.9 x 3.9 inch / pcs

3 Layers (2x4, 3x5, 4x6 inch) 14.8 x 9.8 cm. / pcs 5.8 x 3.9 inch / pcs

3 Layers (3x3, 4.5x4.5, 6x6 inch) 14.8 x 14.8 cm. / pcs 5.8 x 5.8 inch / pcs



single color (P)



single color (P)



single color (P)



single color (P)



fixed 2 tone (P)



fixed 2 tone (P)



fixed 2 tone or 3 tone (P)



fixed 2 tone or 3 tone (P)



single color (P)



fixed 2 tone or 3 tone (P)




CLASSIC COLLECTION



Grid 5 x 5 mm. - Shown in 20S-329


Grid 2 x 4 mm. - Shown in 11S-616




random mix (L,P)

Available in Lite/Prime series (L,P)

Grid 15x15 mm. 30.5 x 30.5 cm. / sheet 12.0 x 12.0 inch / sheet




single color (L,P)




random mix (L,P)

Grid 2x4 inch 29.7 x 29.7 cm. / sheet 11.7 x 11.7 inch / sheet



single color (P)



random mix (P)

Available in Prime series (P)

Grid 5x10 mm. 30.0 x 30.4 cm. / sheet 11.8 x 12.0 inch / sheet

Grid 10x10 mm. 30.5 x 30.5 cm. / sheet 12.0 x 12.0 inch / sheet

Grid 7x35 mm. 31.7 x 29.9 cm. / sheet 12.5 x 11.8 inch / sheet

Grid 15x30 mm. 28.4 x 33.0 cm. / sheet 11.2 x 13.0 inch / sheet

Grid 20x20 mm. 30.5 x 30.5 cm. / sheet 12.0 x 12.0 inch / sheet

Grid 30x30 mm. 28.5 x 28.5 cm. / sheet 11.2 x 11.2 inch / sheet

Grid 40x40 mm. 29.2 x 29.2 cm. / sheet 11.5 x 11.5 inch / sheet

Grid 1.5x3 inch 30.3 x 30.3 cm. / sheet 11.9 x 11.9 inch / sheet


Grid 2x2 inch 29.7 x 29.7 cm. / sheet 11.7 x 11.7 inch / sheet

CLASSIC COLLECTION



Tile 3x6 inch - Shown in 12S-702

CC : Concave TITITITI. CV : Convex TITITITITI



Tile sizes are sold in individual pieces.

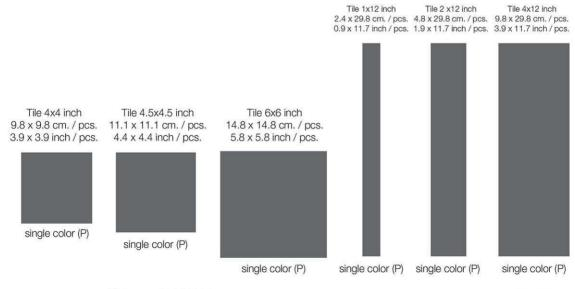
Certain sizes can be arranged into pattern upon requested.

CLASSIC COLLECTION



Tile 4x4 inch - Shown in 60S-023

CC : Concave 777/1/1/1/1. CV : Convex 777/1/1/1/1/




LITE SERIES




Chevron - Shown in QLS-041

LITE Series mosaics available in the following patterns:


Grid 15 x 15 mm. 30.5 x 30.5 cm./ sheet 12.0 x 12.0 inch / sheet




Grid 15 x 30 mm. 28.4 x 33.0 cm./ sheet 11.2 x 13.0 inch / sheet




Grid 7x35 mm. 31.7 x 29.9 cm. / sheet 12.5 x 11.8 inch / sheet




Grid 20 x 20 mm. 30.5 x 30.5 cm./ sheet 12.0 x 12.0 inch / sheet



Bamboo 15 x 30 mm. 28.4 x 33.0 cm./ sheet 11.2 x 13.0 inch / sheet



Cosmos 29.3 x 29.9 cm./ sheet 11.5 x 11.8 inch / sheet




Bond 15 x 15 mm., 15 x 30 mm. 28.5 x 33.2 cm./ sheet 11.2 x 13.1 inch / sheet




Madison 15 x 30 mm. 28.8 x 33.0 cm./ sheet 11.3 x 13.0 inch / sheet



Chevron 29.2 x 28.9 cm./ sheet 11.5 x 11.4 inch / sheet



Braid 15 x 30 mm. 33.5 x 28.7 cm./ sheet 13.2 x 11.3 inch / sheet



Herringbone 15 x 30 mm. 30.5 x 31.2 cm./ sheet 12.0 x 12.3 inch / sheet



Honeycomb-s 27.7 x 32.2 cm./ sheet 10.9 x 12.7 inch / sheet



LITE SERIES



Equinox - Shown in BLS-200

Bamboo 7x35 mm. 32.0 x 29.3 cm. / sheet 12.6 x 11.5 inch / sheet




Ribbed 7x35 mm. 30.9 x 29.0 cm. / sheet 12.2 x 11.4 inch / sheet



Basket Weave 7x35 mm. 29.0 x 29.0 cm. / sheet 11.4 x 11.4 inch / sheet




Equinox 31.7 x 29.4 cm./ sheet 12.5 x 11.6 inch / sheet




Herringbone 7x35 mm. 31.5 x 29.7 cm. / sheet 12.4 x 11.7 inch / sheet




Laida 7x35 mm. 28.3 x 32.7cm. / sheet 11.1 x 12.9 inch / sheet






Supernova - Shown in 60S-023, 20S-800



Cosmos Gradient - Shown in TLS-071, TLS-905, MLS-966



Bamboo 15x100, 15x150 mm. Vertical 27.2 x 34.6 cm. / sheet	Equinox 29.4 x 31.7 cm. / sheet 29.	Cosmos .3 x 29.9 cm. / sheet	Chevron 29.2 x 28.9 cm. / sheet	Helix 29.0 x 33.0 cm. / sheet
10.7 x 13.6 inch / sheet		.5 x 11.8 inch / sheet	11.5 x 11.4 inch / sheet	11.4 x 13.0 inch / sheet
sheet 1	sheet 1	sheet 1	sheet 1	sheet 1
sheet 2	sheet 2	sheet 2	sheet 2	sheet 2
sheet 3	_sheet 3	sheet 3	sheet 3	_ sheet 3
sheet 4	sheet 4	sheet 4	sheet 4	sheet 4
sheet 5	sheet 5	sheet 5	sheet 5	sheet 5
sheet 6	sheet 6	sheet 6	sheet 6	sheet 6
sheet 7	sheet 7	sheet 7	sheet 7	sheet 7
sheet 8	sheet 8	sheet 8	sheet 8	sheet 8
sheet 9	sheet 9	sheet 9	sheet 9	sheet 9
sheet 10	sheet 10	sheet 10	sheet 10	
sheet 11	sheet 11	sheet 11	sheet 11	
(P)	(L,P)	(L,P)	(L,P)	(P)

Polaris	Pleiades	Big Cloud	Pulsar
29.1 x 29.3 cm. / sheet 11.5 x 11.5 inch / sheet	27.2 x 28.2 cm. / sheet 10.7 x 11.1 inch / sheet	26.7 x 28.1 cm. / sheet 10.5 x 11.1 inch / sheet	32.5 x 28.8 cm. / sheet 12.8 x 11.3 inch / sheet
sheet 1	sheet 1	sheet 1	_ sheet 1
sheet 2	sheet 2	sheet 2	sheet 2
sheet 3	sheet 3	sheet 3	sheet 3
sheet 4	sheet 4	sheet 4	sheet 4
sheet 5	sheet 5	sheet 5	sheet 5
sheet 7	sheet 7	sheet 7	sheet 7
sheet 8	sheet 8	sheet 8	sheet 8
sheet 9	sheet 9	sheet 9	sheet 9
sheet 10 sheet 11	sheet 10	sheet 10	sheet 10
(P)	(P)	(P)	(P)

Ellipse	Supernova - 1	Supernova - 2	Gamba	Laurel
28.3 x 27.3 cm. / sheet 11.1 x 10.7 inch / sheet	27.8 x 27.8 cm. / sheet 10.9 x 10.9 inch / sheet	27.8 x 27.8 cm. / sheet 10.9 x 10.9 inch / sheet	30.2 x 30.5 cm. / sheet 11.9 x 12.0 inch / sheet	30.5 x 30.4 cm. / sheet 12.0 x 12.0 inch / sheet
sheet 1				
sheet 2				
sheet 3				
sheet 4				
sheet 5				
sheet 6				
sheet 7				
sheet 8				
sheet 9				
sheet 10				
sheet 11				
(P)	(P)	(P)	(P)	(P)

HUSK COLLECTION



Cosmos - Shown in RHX-900





single color (H) random mix (H)





single color (H) random mix (H)

Grid 15x30 mm. 28.4 x 33.0 cm. / sheet 11.2 x 13.0 inch / sheet



single color (H) random mix (H)

Madison 15x30 mm. 28.8 x 33.0 cm. / sheet 11.3 x 13.2 inch / sheet




single color (H) random mix (H)

Grid 20x20 mm. 30.5 x 30.5 cm. / sheet 12.0 x 12.0 inch / sheet



single color (H) random mix (H)



single color (H) random mix (H)

Cosmos 29.3 x 29.9 cm. / sheet 11.5 x 11.8 inch / sheet




single color (H) random mix (H)

HUSK COLLECTION



Herringbone 40x186 mm. - Shown in RHX-017



		PRIME (P)																1	LITE (L)					HUSK	Patte	tern			
		_	_ '	MATE	RIALS	SERIE	s				FIN	ISH					MATE	RIAL	SERI	ES		40	FIN	ISH	(H) Sub Faccen				-	
Product specification Classic Collection	11 - Trochus	12 - Silk	20 - Metallic	21 - Brushed Metallic	42 - Shimmer	60 - La Concha	61 - Karei	1L - Trochus Lava	2L - Metallic Lava	Glossy (S)	Silky (K)	Deep brushed (D)	Satin (1)	TL - Trochus Lite	SL - Silk Lite	QL - Neo Quartz Lite	ML - Metallic Lite	BL - Marble Lite	NL - Nami Lite	TC - Trochus Coral Lite	MC - Metallic Coral Lite	LC - La Concha Coral Lite	Glossy (S)	Matte (M)	RHX - Husk	Single Color	Random Mix 2-5 Colors	Fixed 2 Tone	Fixed 3 Tone	Fixed 4 Tone
Grid 5 x 5 mm						1					_		-			•													Т	\neg
Grid 5 x 10 mm				\vdash				\vdash					-		•									•					+	\dashv
Grid 7 x 35 mm		•		•				•					•			•			•		•	•		•		•			1	
Grid 10 x 10 mm		•	•	•	•	•	•			•				•	•	•	•	٠					•	•		•	•			
Grid 15 x 15 mm		•	•	•	•	•	•	•	•	•	•	•	•	•	•	•	•	•	•	•	•	•	•	•	•	•	٠			
Grid 15 x 30 mm	•	•	•	•	•	•	•	•	•	٠	•	•	•	•	•	•	•	٠	•	•	٠	٠	•	•	•	•	٠		_	
Grid 20 x 20 mm	•	•	•	•	•	•	•	•	•	٠	•	•	•	•	•	•	•	٠	•	•	•	•	٠	•	•	•	٠		_	
Grid 30 x 30 mm	•	•	•	•	•	•	•	•	•	•	•	•	•				_									•	•		_	
Grid 40 x 40 mm	•	•	•	•	•	•	•	•	•	•	•	•	•		_		_						_	_		•	•		-	
Grid 1.5 x 3 inch	•	•	•	•	•	•	•	·	•	•	•	•	•		-		\dashv				_	-	_	_	-	•	•		-	-
Grid 2 x 2 inch	•	:	•	•	•	•	•	•	:	•	:	•	•		-	-	-	-				-	-	_		•	:		+	_
Grid 2 x 4 inch Tile (3x3 inch)		÷	÷	÷	÷	÷	÷	÷	÷	•	÷	•	•		\dashv	-	\dashv	-	-	\vdash		\vdash		_		÷	÷		+	-
Tile (3x4.5 inch)		÷				•				•	•	•	•		\dashv		\dashv		\vdash			H		_		•			+	-
Tile (3x5 inch)										•	•	•	•						\vdash							•			\dashv	
Tile (3x6 inch)		•		•							•	٠	•													•			\dashv	
Tile (4x4 inch)	•	•		•	•		•	•	•	•	•	•	•													•			1	
Tile (4.5x4.5 inch)	•	•	•	•	•	•	•	•	•	•	•	•	•				\exists									•			1	
Tile (4x6 inch)	•	•	•	•	•	•	•	•	•	•	•	•	•													•				
Tile (6x6 inch)	•	٠	•	•	•	•	•	•	•	•	•	•	•													•				
Tile (1x12 inch)	•	•	•	•	•	٠	•	•	•	•	•	•	•													•				
Tile (2x12 inch)	•	٠	•	•	•	٠	•	•	•	•	•	•	•													•			_	
Tile (4x12 inch)	•	٠		•	•	•	٠	•	•	•	•	•	•											_		•			_	
Tile (40x186 mm)	NAY.	Ben	chod	Mot	allic (21) =	and K	arei ((61)	ere o	nlv a	leliev	ale in	com	(av)								_		•	•				-
Mason Collection	nd convex . Brushed Metallic (21) and Karel (61) are only available in convex)													_																
Bamboo 7 x 35 mm				•								•									•			•					T	
Bamboo 15 x 30 mm		•	•							•	•		•	•		•					•		•	•		•		-	+	\dashv
Charles and American Management of the American		100000	2001		-	-						-		80,		-			8.	. 3,	37527	. 3			, A		001	-	\rightarrow	-
Bamboo 15 x 100, 15 x 150 mm	•	•	•	•	•	•	•	•	•	•	•	•	•	_		-	\dashv	_		-						•	•	-	\dashv	_
Bamboo 1 x 12, 2 x 12 inch	•	•	•	•	•	•	•	•	•	•	•	•	•				_									•	•	-	-	_
Basket Weave 7 x 35 mm	•	•	•	•	•	•	•	•	•	•	•	•	•	•	•	•	•	•	•	•	•	•	•	•	•	•	•		_	_
Basket Weave 15 x 100 mm	٠	•	•	•		•	•	•	•	•	•		•													•	•	•		
Braid 15 x 30 mm		•	•	•	•	•	•	•	•	•	•	•	•	•	•	•	•	•	•	•	•	•	•	•	•	•	•	•		
Bond 15 x 15, 15 x 30 mm	•	•	•	•	•	•	•	•	•	•	•	•	•	•	•	•	•	•	•	•	•	•	•	•	•	•	٠	•		
Herringbone 7 x 35 mm	•	٠	•	•	•	•	•	•	•	•	•	•	•	•	•	•	•	•	•	•	•	•	•	•	•	•	•	•		
Herringbone 15 x 30 mm							•			•		•		•								•		•		•			_	
Herringbone 15 x 100 mm			•										•				\dashv								_				\dashv	_
Laida 7 x 35 mm	•	•		•					•	•	•		•	•		•					•					•	•		+	\dashv
Madison 15 x 30 mm	•	•	•	•		•	•	•	•	•	•	*	•		•	•	•			•	•	•	•	•	•	•	•		+	\dashv
				_						-	_		_)(1 .0 .0)	-	•	-	-	-	-	•	•		•	•			-	+	4
Madison 2 x 4 inch	•	٠	•	•	•	•	•	•	•	•	•	٠	•													•	•	•	-	_
Matrix	٠	٠	•	•	•	٠	•	•	•	٠	•	•	•										_			•	•		_	_
Ribbed 7 x 35 mm	٠	, .	•	•	(0)	•	1.0	•	•	•	:•:		•	(•)	•	•	•	٠	•	٠		٠	100	•	• (٠	٠			\Box
Geometric Collection				y	559 - 1															- 50					· ·	o - 0		7 - 26		
Audrey	•	٠	٠	٠	٠	٠	•	٠		٠	٠	•	•	٠	٠	٠	•	٠	•	٠	٠	٠	•	•	•	٠	٠		\perp	
Bond 15 x 15, 15 x 30 mm	•	٠	•	٠	•	٠	٠	•	•	٠	٠	•	٠	•	٠	٠	•	•	•	٠	٠	•	•	•	٠	•	٠	•	_	4
	•	٠	•	٠	•	٠	٠	•	٠	•	٠	•	•	٠	٠	٠	•	•	•	٠	٠	•	٠	•	٠	٠	•	•	_	4
Chevron		٠	•	•	•	•	•	•	•	•	•	•	•	72	H	-	9	16	2		10	- 54		B	8	•	•	•		4
Constellation	•	. 2		•		•	•	•	•	٠	•	•	•	٠	٠	٠	•	•	•	٠	•	•	•	•	٠	•	•	•	•	4
Constellation Cosmos	•	•	•	-	_	-		- 1					•																- 1	
Constellation Cosmos Deck	•	•	٠	٠	•	•	•	•	•	•		-		_						- 1			_	_				٠	\rightarrow	\neg
Constellation Cosmos Deck Diamond 10x10 mm.	•	•	•	•	•	٠	•			•	•				•	•	•	•		_			•	•	-	•	•	•		-
Constellation Cosmos Deck Diamond 10x10 mm. Diamond 15 x 15 mm.	•	•	•	•	•	•	•		•	•	•			•	•	•	•	•	•			•	•	٠		•	•	•		
Constellation Cosmos Deck Diamond 10x10 mm. Diamond 15 x 15 mm. Diamond 20 x 20 mm.	•	•	•	•	•	٠	•			•	•			(•)	•	٠	\rightarrow		•	•	•	•	_		•	•	•	•		
Constellation Cosmos Deck Diamond 10x10 mm. Diamond 15 x 15 mm.	•	•	•	•	•	•	•		•	•	•			•	•	•	•	•	•	•	•	•	•	•	•	•	•	•		
Constellation Cosmos Deck Diamond 10x10 mm. Diamond 15 x 15 mm. Diamond 20 x 20 mm. Ellipse	•	•	•	•	•	•	•		•	•	:	•	•	•	•	•	•	•		•		•	•	•	•	•	•			
Constellation Cosmos Deck Diamond 10x10 mm. Diamond 15 x 15 mm. Diamond 20 x 20 mm. Ellipse Equinox	•	•	•	•	•	•	•		•	•	•	•	•	•	•	•	•	•		•		•	•	•	•	•	•		•	

						Pi	RIME	(P)										L	ITE (I	.)					HUSK		çt	0-4		
			-	MATER	RIAL S	ERIE	s				FIN	ISH					MATE	RIAL	SERI	ES			FIN	ISH	(H) Sub Pa				ern	
Product specification	11 - Trochus	12 - SIIK	20 - Metallic	21 - Brushed Metallic	42 - Shimmer	60 - La Concha	61 - Karei	1L - Trochus Lava	2L - Metallic Lava	Glossy (S)	Silky (K)	Deep brushed (D)	Settin (T)	TL - Trochus Lite	SL - Silk Lite	QL - Neo Quartz Lite	ML - Metallic Lite	BL - Marble Lite	NL - Nami Lite	TC - Trochus Coral Lite	MC - Metallic Coral Lite	LC - La Concha Coral Lite	Glossy (S)	Matte (M)	RHX - Husk	Single Color	Random Mix 2-5 Colors	Fixed 2 Tone	Fixed 3 Tone	Fixed 4 Tone
Honeycomb-M				•	•		•	•																		•				
Pleats	•		•		•	•	•	•	•	•	•	•	•	Н				_				-	-		-	•			-	_
Polaris					÷	•								Н	_	\vdash	_	_	-	_	-		_		_		÷		-	_
Pulsar							•							Н				_	-		-	_	_		_	•		-	-	_
Rythme	•	•	•	•	•	•	•	•	•	•	•	•		•		•	•	•	•	•	•	•	•	•	•	•	•		\neg	_
Supernova	•	•	•	•	•	•	•	•	•	•	•	•	•													•		•		_
Metropolitan Collection																														_
Broadway	•	•	•	•	•	•	•	•	•	•	•	•	•				П			m						•		•		_
Cane Weave				•				•					•													•				_
Empire	•	•	•	•	•	•	•	•	•	•	•	•	•		П				П			П				•		•		
Gallone-M	•	•	•	•	٠	•	٠	•	•	•	•	•	•													•	•			
Keystone	•	•	٠	•	٠	•	٠	٠	٠	•	•	•	•													•		•		
Lagonda	•	•	٠	•	٠	•	٠	٠	٠	٠	٠	•	•													٠		•		
Palladio	•	•	٠	•	٠	•	٠	•	٠	•	٠	٠	٠													٠		•		
Soho	•	•	•	•	٠	•	٠	٠	٠	•	•	٠	٠													٠		•		
Tribeca	•	•	•	•	•	•	•	•	•	•	•	•	٠							<u></u>						٠		•		
Safari	_			_					_		_	_		_					_									_	_	_
Dappled	•	•	•	•	•	•	•	•	*	•	•	•	•	•	•	•	•	•	•	•	•	•	•	•			1000	•	-	_
Gamba	•	•	•	•	•	•	•	•	*	•	•	•	•		_	-	_	-	-	-	_	_	_		_	•	•	-	7025	_
Gamba Python Nile Croc	•	•	•	•	•	•	•	:	•	•	•	•	•	-	-	-	-			\dashv	_		_			•	_	-	•	_
Stripes	•	÷	•	•	÷	•	•	•	•	÷	•	•	÷	•	•			•	•		•	•		•		•	—		+	-
Shanghai Collection		823				750	- 91		8		8		507		Sic			500				8383	-				-			_
Big Cloud	•						•	•																2				•	П	
Archaic Bronze (A,B)												•	•																	
Chinese Lattice	•	•			•	•	•								•			•		•				•						\neg
Cracked Ice-S	•	•	•	•	•	•	•	•	•	•	•		•	•	•		•	•	•	•	•	•	•	•				•		П
Cracked Ice-M	•	•	•	•	•	•	•	•	•	٠		•	٠	•	٠	•	•	•	•	•	•	٠	•	•				•		
Wish-Granting Clouds	•	٠	•	•	•	•	•	•	•	•	•	•	٠	•	٠	•	•	•	•	•	•	•	• :	•				•		
Three Friends of Winter	•	٠	•	•	•	•	•	•	٠	٠	•	•	٠	•	٠	•	•	•	•	•	•	٠	•	•						
Andalusia Collection				_																			_				u			
Alhambra	•	٠	•	•	•	•	•		٠	•	•		•													•		•		
Lucena	•	٠	•	•	•	•	•	•	•	•	•	•	٠													•		•		
Ronda	•	•		•	•	•	•	•	•	•	٠	•	•													•		•		
Cadiz-S	•	•	•	٠	•	•	٠	•	٠	•	•	•	٠	•	٠	٠	٠	٠	٠	٠	•	•	٠	•		•		•		
Cadiz-M	•	•	•	•	٠	•	•	•	•	•	•	•	•	•	٠	•	•	٠	•	•	•	•	•	•		•		•		
Cordova	•	٠	٠	•	•	•	٠	•	•	•	•	•	٠	•	•	•	•	•	•	•	•	•	•	•		٠		•	•	
Granada	•	•	•	•	•	•	•	•	•	•	*	•	•	•	•	•	•	•	•	•	•	•	•	•		•	_	•	\dashv	_
Malaga-S	•	٠	٠	•	٠	•	•	•	•	•	•	•	•	•	٠	•	•	٠	٠	•	•	•	•	•		•	_	•	_	_
Malaga-M	•	•	•	•	•	•	•	•	•	•	•	•	•	•	•	•	•	•	•	•	•	•	•	•		•		•		
Seville	•	٠	٠	•	•	•	٠	•	•	•	٠	•	•	•	•	•	•	٠	•	•	•	•	•	•		•		•		
Collage Andalusia	•	٠	•	٠	•	•	٠	•	•	•	٠	•	٠	•	•	•	•	•	•	•	•	•	•	•		•		•		
Arabesque Collection																														
Alhambra	•	•	•	•	•	•	•	•	•	•																•		•	П	
Almeria	•	٠	•	٠	•	٠	٠	•	٠	•	٠	•	٠													٠		•		
Ankara	•	٠	٠		•	•	٠	•	٠	•	٠		٠													٠				
Araban	•	٠	•		•	•	٠	•	٠	•	٠		٠								_					•	H		4	
Damascus-S	•	•	٠	•	•	•	٠	•	٠	•	٠	٠	•		_						_			_		٠		•	-	_
Damascus-M Ishtar	•	•	•	•	•	•	•	•	•	•	•	•	•				_				_					•	H	•	+	_
Ishtar	•	÷	•	•	•	•	•	:	•	•	•	•	•		_						_					•		N.	+	_
Rhombus	÷	÷	•		•	•	•	·	•	•	•	•	•		_		=	\dashv			-					•		-	+	-
Rosette	•	•	•	•	•	•	•	•	•	•	•	•	•				П	\dashv								•			+	\dashv
Tangier	•	•	•	•	٠	•	•	•	•	•	•	•	•														•	•		
Shima	•	٠	•	•	٠	•	•	•	٠	•	•	•														•	•			
Yeseria-S	•	٠	٠	•	٠	•	٠	•	٠	•	٠	•	٠													•		•		
Yeseria-L	•	•	•	•	•	•	•	•	•	•	٠	•	٠													•		•		

	_					26.55	RIME	(P)						_				-	E (L)			_			HUSK (H)							
			_	MATER	RIAL S	SERIE	s		_	- 9	FINIS	H		_			MATE	RIAL	SERI	ES		2	FIN	ISH	05.7				-1			
Product specification	11 - Trochus	12 - Silk	20 - Metallic	21 - Brushed Metallic	42 - Shimmer	60 - La Concha	61 - Karei	1L - Trochus Lava	2L - Metallic Lava	Glossy (S)	Silky (K)	Deep brushed (D)	Satin (1)	TL - Trochus Lite	SL - Silk Lite	QL - Neo Quartz Lite	ML - Metallic Lite	BL - Marble Lite	NL - Nami Lite	TC - Trochus Coral Lite	MC - Metallic Coral Lite	LC - La Concha Coral Lite	Glossy (S)	Matte (M)	RHX - Husk	Single Color	Random Mix 2-5 Colors	Fixed 2 Tone	Fixed 3 Tone			
Garden Collection (Fixed tones on Mag	nolia p	patter	n ref	ers wi	thin i	ndivid	ual cl	uster	s arra	ngem	ent o	clust	ers w	ill be	ready)																
Bloom	•	•	•	•		•	•	•	•	•	•	•	•													•		•				
Big Cloud	٠	•	•	٠	•	•	٠	•	•	•	•	•	•													٠	•	•				
Flower	٠	•	•	,	•	•	٠	•	•	•	٠	٠	٠				_		_		_	_				٠		•	_			
Foliage	•		•	•		•	٠	•	•	•	•	•	•													•	•					
Laurel	•	•	•	•	•	•	٠	٠	•	•	•	•	•													•	•					
Magnolia	•	•	•	•	•	•	٠	•	•	٠	•	•	٠													•	•	•	•			
Pleiades	•	•	•	•	•	•	•	•	•	•	•	•	٠													•		•				
Rhombus	٠	•	•	•	٠	•	٠	•	•	٠	•	•	٠													•	•		_1			
Ripple	•	•	•	٠	٠	•	٠	•	•	٠	٠	•	٠													•	•					
Shima	٠	•	•	•	٠	•	٠	•	•	٠	٠	٠	٠													٠	•					
Vine	•	•	•		٠	•	٠	•	٠	٠	•		٠													•						
Siamese Collection																																
Banyan	•		200		•			•			•								П										T			
Benjarong		•	•	•	•			•	•	•	•		•										T			•			T			
Jasmine	•	•	•	•	•	•	•	•	•										\exists							•	7		T			
Kannika-S	•	•	•		•	•		٠	•	٠					\neg	\neg			T							•	\neg	T	7			
Kannika-L			٠	•	•	•	•	•	•	٠			•		\exists	\exists	T		\exists			\exists				•	7	7	7			
Morning Lotus	٠	•	•		•	•	•		•				•		\neg	\neg			\exists		\neg	\neg	П			•	\neg	寸	T			
Rattana 1			•		•	•	•	•	•	•	•		•		T				T	7			П	T		•		T	T			
Rattana 2	•	•	•		•	•	•	•	•	•	•		•		\exists	\exists			\exists		\neg	\exists		T		•		T	T			
Rattana 1+2	•	•	•		•	•	•	•	•	•	•		•						\Box							•		T	T			
Water Lily	•	•	•		•	•	•	•	•	•	•		•						\Box							•			T			
Layered Collection (Available in conca-	ve and	conv	ex. E	Brushe	d Me	tallic	(21) a	and Ka	arei (6	51) ar	e only	avail	lable	in con	vex)																	
2 Layers (2x2, 3x3 inch)						•		•	•		•		•						\neg							•			T			
2 Layers (3x3, 4x4 inch)													•	- 0	\neg				\dashv		_								1			
3 Layers (2x2, 3x3, 4x4 inch)		•												2 8	-				\dashv						-				•			
3 Layers (3x3, 4.5x4.5, 6x6 inch)															\neg						\neg		-		-		7					
3 Layers (2x4, 3x5, 4x6 inch)		•			•	•								-	\neg	\dashv			\dashv		\dashv						7	•				
Gradient-Collection	_				-				_	_	-				_	_	-		_	-	_				_	_			-			
Grid 10 x 10 mm				•	•						•		•			•			\neg					•			•	Ť	T			
Grid 15 x 15 mm																									-	\dashv		+	+			
Grid 20 x 20 mm			•		•	•																			-	\dashv		+	+			
Grid 15 x 30 mm			•		•		•	•		•	•	•	•		•	•			•			•		•		\dashv		+	+			
Grid 30 x 30 mm					•			•	•	•	•		•	H	-	-			\dashv		-					\dashv	•	+	+			
Grid 7 x 35 mm			•		•	•				•	•	•	•											•		\dashv	•	+	+			
Grid 40 x 40 mm	•	•	•	•	•	•	•		•	•	•	•	•	27	355		320	261	3		-22	-6	1295	225		\dashv	•	-	+			
Bamboo 15 x 100, 15 x 150 mm	•	•	•		•		•	•	•	•	•	•	•		-		\vdash		\dashv		_					\dashv		+	+			
Bamboo 7 x 35 mm	•	•	•		•	•	•	•	•	•	•	•	•	•			•						•	•	-	\dashv	•	+	+			
Big Cloud		•	•		•	•	•	•	•	•	•	•	•	20.50	580		2.462	560	-		5(57)		2340	9850		\dashv	•	+	+			
Chevron	•		•		•	•	•	•	•	*	•		•	•			•	•					•			\dashv		+	+			
Constellation			•																\exists							\dashv		+	+			
Cosmos					•																					\dashv		+	\dashv			
Ellipse			•		•	•		•			•	•					-	_	\dashv			Ť	Ĥ			_		+	+			
Equinox			•		•	•		•	•	•		•	•	•	•							٠	•	•		\dashv		+	+			
Gamba	•	•	•		÷	•	•	•		•	•	•	•		1.5	1	3.50	157	<u></u>		12.0	-	0.50	350			•	+	+			
Helix		•	•		÷	•	÷		•	*	•	•	•		\dashv	-			\dashv		\dashv		-	-	-	\dashv	•	+	+			
Laurel	•	•	•		÷	•	÷	•	•	•		•	•	\vdash	\dashv	\dashv	\dashv	\dashv	\dashv	\dashv	-	-	-	\dashv	\neg	\dashv	•	+	+			
Pleiades	•	•	•		·	•	•		•			•		-	\dashv	\dashv		\dashv	\dashv	\dashv	\dashv		\vdash	\dashv		\dashv		+	+			
Polaris		•	•		•	•	÷	•		•	•	•		\vdash	\dashv	-	-		\dashv	-	-	-	-		-	\dashv		+	+			
Pulsar			•			•	•			•	•	•	•		-	\vdash	-	-	\dashv	-	=	-	-	-	-	\dashv		+	+			
			100.00	125	1000	12501	- 61	10000	155		0.50	-20	11050		- 4			- 1			- 4			- 1				- 1	- 1			

Summary for all testing results

Technical Characteristics	Results	Test Method
Chemical resistance	Class A	ASTM C650
Stain resistance	Class A	ASTM C1378
Bond strength**	Average PSI 318	ASTM C482*Modified
Water absorption	Less than 3.0%	ASTM C373
Corrected Static coefficient of friction test - Dry* (after cleaning with Hillyard Renovator)	≥ 0.9	ASTM C1028
Corrected Static coefficient of friction test - Wet* (after cleaning with Hillyard Renovator)	≥ 0.7	ASTM C1028
Robinson Floor Test***	≥ Moderate	ASTM C627
Surface Burning Characteristics*	Class B	ASTM E84

- Technical charecteristics provided are merely general guidelines. And may vary from pattern to pattern. They are not instructions for any particular use in any particular location
 - *Based on 15 x 15 mm. mosaics size. Test result are guidelines only.
 - ** Using Thin-set: 254 Platinum Laticrete, Thin-Set Mortar (White)
- Grouted with: Mapei Keracolor Unsanded Grout with Polymer

 *** Based on 10x10 mm. mosaics size. Test result are quidelines only.

1. General Information

- . Sonite products must be kept away from high heat and fires, including direct sunlight and open flames. Do not set curling irons, blow dryers, clothing irons, or other hot objects directly on the surface of the product
- For best results, the surface area to be covered should be completely flat and smooth, with all corners perpendicular.

2 Sonite products

. Differences and variations in shade, flow, grain, tonality, shape, size, veining, moisture absorption, surface finish, color (including discoloration and/or fading, and/or yellowing over time), texture, and coefficient of friction are inherent characteristics and/or occur naturally during the manufacturing process and are not, and shall not be considered, defects in the Sonite products.

3. Application

- · Please refer to any relevant technical specifications to determine whether a collection is appropriate for an application. Any specifications or guidelines provided by Sonite are merely general guidelines. They are not instructions for any particular use in any particular location.
- traffic flooring use only if installed with epoxy based tile adhesive and grout. White colored adhesives are recommended for BUYER ACKNOWLEDGES THAT SONITE PRODUCTS MUST BE KEPT AWAY FROM HIGH HEAT (SONITE PRODUCTS

ARE NOT INTENDED TO WITHSTAND TEMPERATURES IN EXCESS OF 110°C (230°F) AND/OR FIRES.

- . Sonite products are rated for use in steam rooms with operating temperatures less than 80° C (176° F) and for wet application (showers, baths, and indoor pools). Epoxy based adhesives and grout are required for installation in steam rooms and wet environments.
- . Sonite recommends Laticrete 254 platinum, Weber fix plus, and Weber color poxy that have been tested and approved for normal application with Sonite products. For applications with large ambient temperature variation or light traffic floor applications, epoxy based adhesives and grout are recommended.

We believe Weabtheverformation in this catalog is reliable and offer the information in good faith without guarantee, as conditions and methods of use are beyond our control. We recommend prospective buyers perform their own testing to determine product suitability for all purposes before adopting Sonite on a commercial or residential scale. In no case is Sonite Innovative Surfaces Co., Ltd. Is liable for direct, consequential, economic, or other damages. Sonite Innovative Surfaces Co., Ltd. disclaims all other warranties, expressed or implied, including the warranty of merchantability and fitness for a particular purpose.

The data that we have provided is to the best of our knowledge accurate and based on testing for official certifying laboratories. However, each pattern, size and material may be perform differently under different applications and it is up to each customer to determine the suitability of the material for each of their intended application.

NOTHING IN THIS CATALOG SHALL BE CONSTRUED IN ANY WAY TO CONFLICT WITH SONITE'S TERMS AND CONDITIONS OF SALE.